Future Forum Pulse

Amid spiking burnout, workplace flexibility fuels company culture and productivity

Winter Snapshot



February 2023

Table of contents

How we measure the data	03
Key findings	04
Pulse Snapshot FAQ	05
How do employees perceive the state of company culture?	05
How connected do employees feel to their companies and organizations?	05
What motivates people to want to come into the office?	06
How does the perception of transparency affect employee sentiment?	06
How does investment in technology affect employee experience?	07
How does schedule flexibility impact business results?	08
What percentage of the workforce is burned out?	08
How does access to flexibility affect burnout?	09
How does burnout affect retention?	09
Which groups are at the greatest risk of burnout?	09
Where are people working?	10
Who has access to flexible schedules?	10
How do desk workers feel about flexible work?	10
How does interest in flexibility differ based on race/ethnicity? (U.S. only)	11
How does interest in flexibility differ based on gender/parental status?	12
Methodology	12
Appendix	13
Explore our research	19


About the Future Forum Pulse

Future Forum is a consortium focused on building a way of working that is **flexible**, **inclusive**, and **connected**. We conduct research and convene executives to design a people-centered and digital-first workplace.

Since June 2020, Future Forum has conducted quarterly surveys of desk workers and managers across the globe, asking them a series of questions related to the employee experience, including about productivity, sense of belonging, and preferred ways of working.

Each spring and fall, we provide an in-depth report surfacing new findings about desk workers' experience and expectations. Each summer and winter, we revisit findings from previous quarters and refresh the data to provide a "snapshot" of the state of the workplace.

Our Winter Snapshot answers the frequently asked questions business leaders are considering as they plan and implement new workforce policies. The data draws from a survey of 10,243 workers across the U.S., Australia, France, Germany, Japan, and the U.K., conducted from November 16 to December 22, 2022.



How we measure the data

The Future Forum survey uses **comparative analysis** to gauge how different factors—such as working flexibly—influence employee experience and sentiment, such as sense of belonging, productivity, and ability to focus.

To do this, we ask workers to rate their experience and sentiment on a five-point scale, from "very poor" to "very good." We use responses to this question to calculate average scores for different groups, and then we compare those groups with one another.

For example, when assessing the effect of flexibility on productivity, we compare the productivity scores of employees with access to flexible working locations and schedules to the productivity scores of employees with fixed, pre-set schedules and working locations.

Future Forum

Key findings

Flexibility builds strong organizational cultures



- → Continuing the trend from August 2022, flexible workers—in this case, those with the ability to adjust where they work—are still equally or more likely to feel connected to their immediate teams as fully in-office workers are. And they are more likely to feel connected to their direct manager and their company's values.
- → The employees also cite flexible work policies as the number one factor that has improved their company culture over the past two years.

Flexibility counters spiking burnout trends



- → Burnout is still on the rise globally, with 42% of the workforce reporting it—a slight uptick (2% rise) from the previous quarter and an an all-time high since May 2021, when Future Forum first started measuring employee burnout.
- → Employees who are dissatisfied with their level of flexibility at work are 43% more likely to say they feel burned out at work than those who are satisfied with their level of flexibility.

Flexibility is a key driver for productivity



- → Executives continue to cite declining productivity as their second most serious concern when it comes to flexible work.
- And yet flexible work continues to be associated with higher productivity, not less, with the greatest gains among workers with schedule flexibility.

Future Forum

Pulse Snapshot FAQ

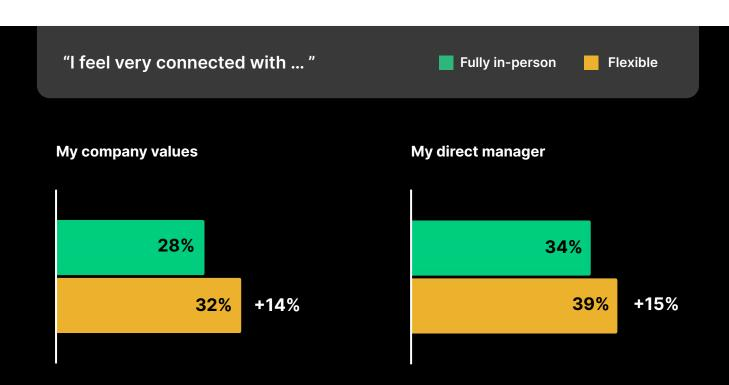
How do employees perceive the state of company culture?

Flexible workers were 57% more likely to say their company culture has improved over the past two years compared with fully in-person workers—and they cite flexible remote work policies as the primary reason their culture is changing for the better.

Despite this progress, 25% of executives surveyed cited "team culture is negatively impacted" as a number one concern about offering employees more flexibility in an office.

How connected do employees feel to their companies and organizations?

Flexible workers are equally or more likely to feel connected to their immediate teams as fully in-office workers. They are also more likely to feel connected to their direct manager and their company's values compared with those who are back in the office full-time.



What motivates people to want to come into the office?

Consistent with past Pulse findings, two-thirds of all workers (67%) say they prefer a hybrid arrangement with the option to access a physical space.

The top two drivers motivating employees to want to work in the office are collaboration (33%) followed by building camaraderie (23%).

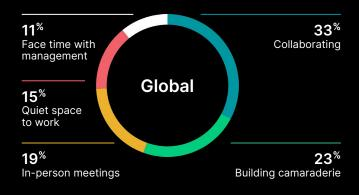
When looked at by job level, the motivation for coming into the office differs dramatically between executives and non-executives. Executives value putting in face time with management at 1.6x the rate of non-executives. Non-executives value building camaraderie at 2x the rate of executives.

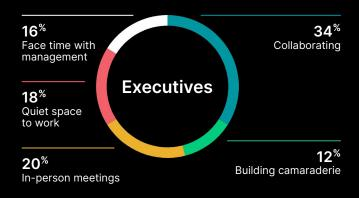
How does the perception of transparency affect employee sentiment?

Transparency—sharing relevant information across all levels of your organization through two-way, ongoing conversation with employees—is key to growing connection and a healthy work culture. Desk workers who believe their employer communicates transparently show markedly higher scores for employee experience and engagement.

Continued on page 7 →

Primary motivations for going into the office







→ Continued from page 6

Employees who perceive their companies to be transparent have 8.8x greater job satisfaction than employees who have the opposite perception.

Employees who don't believe their company "is being very transparent regarding post-pandemic remote working policies" are 2.3x more likely to say they'll "definitely" look for a new position in the coming year.

Among executives, 73% believe they are being "very transparent"—a 16% increase from August 2022—but only 41% of employees agree.

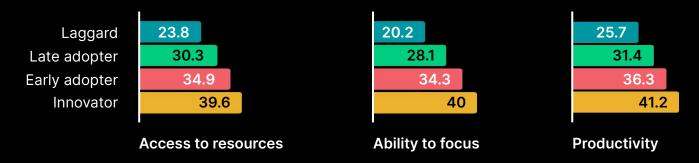
How does investment in technology affect employee experience?

Consistent with quarter-over-quarter findings, people who work at companies they describe as technology innovators continue to show higher employee experience scores on all dimensions (compared with those who describe their employers as technology laggards), including:

- → 1.6x higher scores on productivity
- → 2x higher scores on ability to focus
- → 2.2x higher scores on sense of belonging
- → 2.8x higher scores on overall satisfaction

Technology also impacts burnout levels. Workers who perceive their companies to be laggards—defined as organizations that generally only use technology after it becomes mainstream—are 31% more likely to report feeling burned out at work than those who say the companies they work for are innovators.

Technology innovators dramatically outpace laggards on productivity



How does schedule flexibility impact business results?

When compared to workers with no ability to shift their schedules, respondents with full schedule flexibility report:

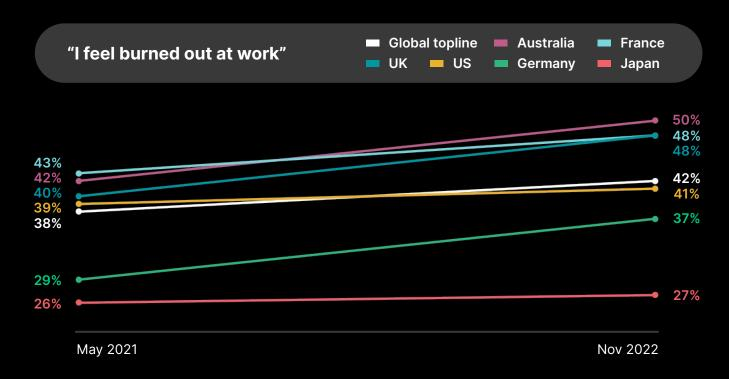
- → 39% higher productivity
- → 64% greater ability to focus

Conversely, a lack of schedule flexibility dramatically impacts both retention and employee experience scores. Employees with rigid work schedules say they are 2.5x more likely to "definitely" look for a new job in the next year compared with workers who have some ability to adjust their schedules. Compared to those with moderate schedule flexibility, desk workers who say they have little to no ability to set their hours report:

- → 4.6x worse work-related stress and anxiety
- → 2.6x worse work-life balance

What percentage of the workforce is burned out?

Burnout is still on the rise globally. Forty-two percent of the workforce is reporting burnout—a slight uptick (2% rise) from the previous quarter and an all-time high since May 2021, when Future Forum started measuring burnout.



How does access to flexibility affect burnout?

Fifty-three percent of those who are dissatisfied with their level of flexibility say they are burned out compared to 37% of employees who are satisfied with their level of flexibility.

Employees with no ability to shift their schedules are 26% more likely to say they are burned out at work than those with moderate schedule flexibility.

How does burnout affect retention?

Respondents who report they are burned out at work are nearly 3.4x more likely to say they "definitely" plan to look for a new job in the next year than those who say they are not burned out at work.

Burnout contributes to degraded employee experience and increased attrition

People who are burned out report

1.8x

lower overall satisfaction

They are also

3.4x

more likely to look for a new job in the coming year

Burnout, defined

According to the World Health
Organization, burnout is a syndrome
resulting from chronic workplace stress.
It is characterized by three dimensions:

- → feelings of energy depletion or exhaustion
- → increased mental distance from one's job, or feelings of negativism or cynicism related to one's job
- → reduced professional efficacy

Which groups are at the greatest risk of burnout?

Age and gender are highly correlated with the likelihood of experiencing burnout, with women and younger people significantly more likely to say they are burned out.

Forty-six percent of women say they are burned out compared with 37% of men.

The younger you are, the more likely you are to say you are burned out, with 48% of workers under age 30 saying they feel burned out at work compared with 40% of workers age 30 and up.

Where are people working?

Hybrid work is the dominant model, with 49% of global desk workers working in a hybrid arrangement, compared with 35% working full-time in the office and 17% working full-time remote.

How do desk workers feel about flexible work?

Eighty-one percent of all desk workers now want flexibility in where they work, including a majority (56%) of fully in-office workers.

Ninety-three percent of employees want flexibility in when they work, a continuing trend from Future Forum's previous quarterly surveys. (However, as noted above, 56% of employees say they have little to no ability to adjust their hours from a preset schedule.)

Fifty-nine percent of employees surveyed are open to looking for a new job in the next year, a 4% increase since the summer. Among those who say they are dissatisfied with their level of flexibility, 75% say they plan to look for a new opportunity within the next year.

Flexibility ranks second only to compensation in determining job satisfaction.

Who has access to flexible schedules?

Fifty-six percent of desk workers say they have little to no ability to adjust their hours from a preset schedule.

The data shows that schedule flexibility is still largely considered a perk or benefit of seniority, with executives significantly more likely to have access to flexible schedules than non-executives.

Seventy-five percent of executives have little to no constraints on their schedule compared with 41% of non-executives.

Executives are nearly 3x more likely than middle managers and nearly 4x more likely than individual contributors to have zero schedule constraints.

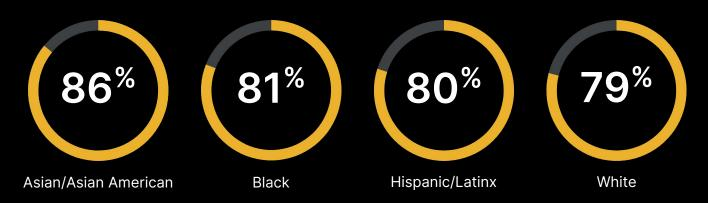


How does interest in flexibility differ based on race/ethnicity? (U.S. only)

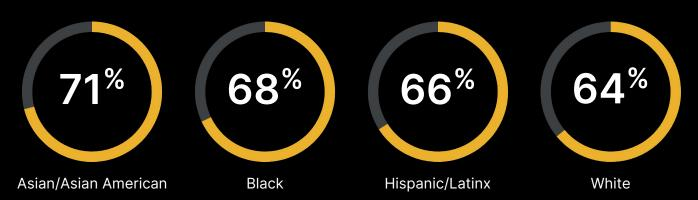
Consistent with our findings quarter over quarter, the desire for flexibility remains strongest among underrepresented groups, including women, working mothers, and people of color. Based on our recent survey, we continue to see a higher preference for location flexibility among employees of color. Those same trends play out in preference for schedule flexibility.

Desire for flexibility remains strongest among underrepresented groups

Percentage of U.S. survey respondents who prefer a hybrid or fully remote work arrangement, by race/ethnicity



Percentage of U.S. survey respondents who prefer little to no constraints on their schedules, by race/ethnicity



How does interest in flexibility differ based on gender/parental status?

Location flexibility continues to be valuable to parents, including 84% of working mothers. Fifty-nine percent of working mothers say they want to work outside of the office three to five days a week compared with 47% of working fathers.

Sixty-seven percent of parents would prefer little to no constraints on their schedule compared with 62% of non-parents. And 66% of working mothers would prefer little to no constraints on their schedule compared with 69% of working fathers.

Methodology

This Future Forum Pulse surveyed 10,243 workers in the U.S., Australia, France, Germany, Japan, and the U.K. between November 16 and December 22, 2022. The survey was administered by Qualtrics and did not target Slack employees or customers.

Survey respondents were all employed full-time (30 or more hours per week) and either holding one of the following roles or saying they "work with data, analyze information or think creatively": executive management (e.g., president/partner, CEO, CFO, C-suite), senior management (e.g., executive VP, senior VP), middle management (e.g. department/group manager, VP), junior management (e.g., manager, team leader), senior staff (i.e., non-management), skilled office worker (e.g., analyst, graphic designer). For brevity, we refer to the survey population as "desk-based" or "desk workers."

The Future Forum Pulse measures how desk-based workers feel about their working lives on a five-point scale (from "very poor" to "very good") across eight dimensions on an index from -60 (most negative) to +60 (most positive).

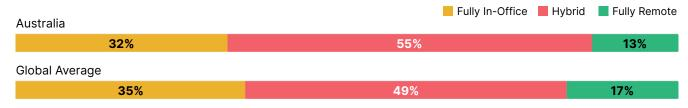


Appendix: Trends by country

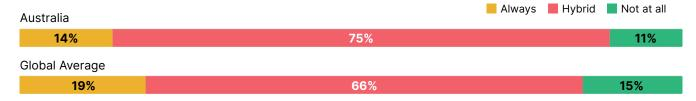
Australia

In Australia, more survey respondents are working either fully remote or hybrid, compared with the global average. More workers in Australia say they're very likely to seek employment at another company in the next 12 months than the global average.

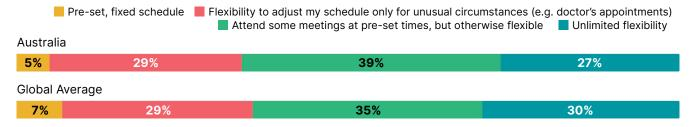
1. Where are people working?

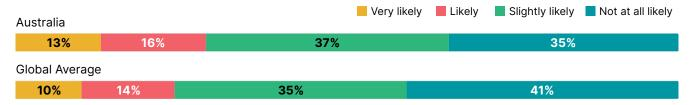


2. What is the desire for location flexibility?



3. What is the desire for schedule flexibility?

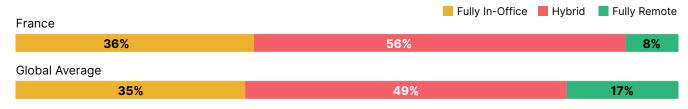




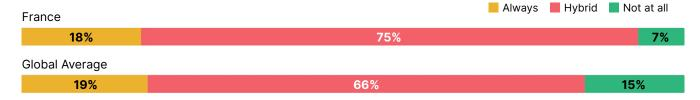
France

In France, slightly fewer survey respondents are working either fully remote or hybrid, compared with the global average. The percentage of workers in France saying they're very likely to seek employment at another company in the next 12 months is the same as the global average.

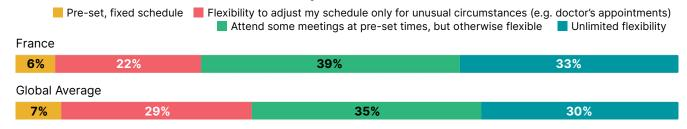
1. Where are people working?

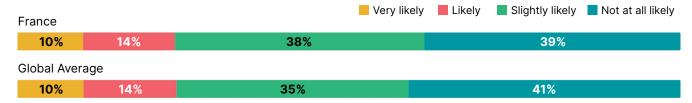


2. What is the desire for location flexibility?



3. What is the desire for schedule flexibility?

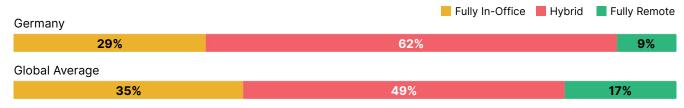




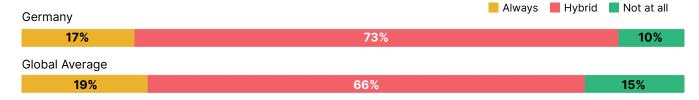
Germany

In Germany, more survey respondents are working either fully remote or hybrid, compared with the global average. Fewer workers in Germany say they're very likely to seek employment at another company in the next 12 months than the global average.

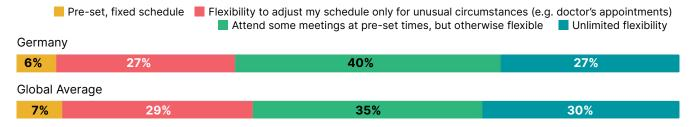
1. Where are people working?

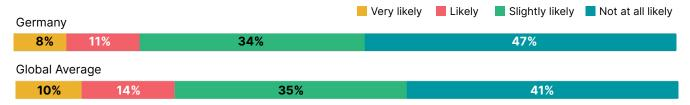


2. What is the desire for location flexibility?



3. What is the desire for schedule flexibility?

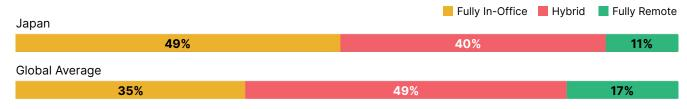




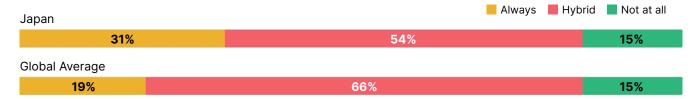
Japan

In Japan, fewer survey respondents are working either fully remote or hybrid, compared with the global average. Fewer workers in Japan say they're very likely to seek employment at another company in the next 12 months than the global average.

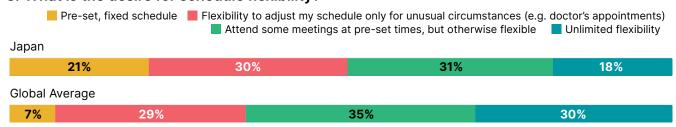
1. Where are people working?

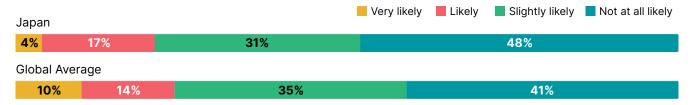


2. What is the desire for location flexibility?



3. What is the desire for schedule flexibility?

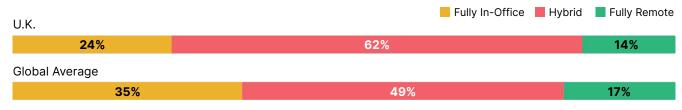




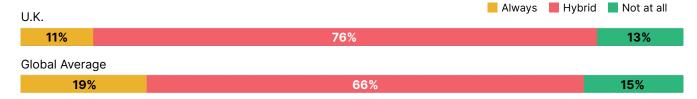
United Kingdom

In the U.K., more survey respondents are working either fully remote or hybrid, compared with the global average. More workers in the U.K. say they're very likely to seek employment at another company in the next 12 months than the global average.

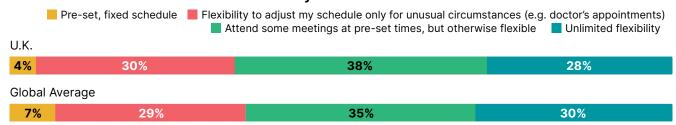
1. Where are people working?

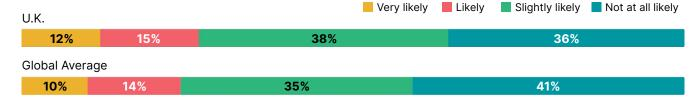


2. What is the desire for location flexibility?



3. What is the desire for schedule flexibility?

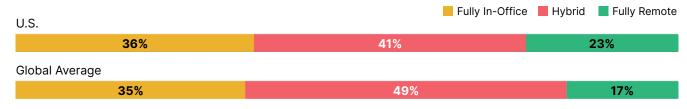




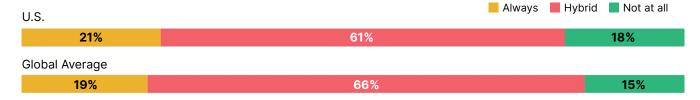
United States

In the U.S., slightly fewer survey respondents are working either fully remote or hybrid, compared with the global average. Slightly more workers in the U.S. say they're very likely to seek employment at another company in the next 12 months than the global average.

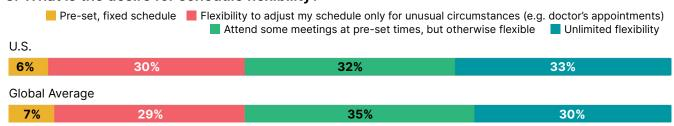
1. Where are people working?

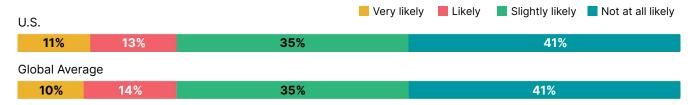


2. What is the desire for location flexibility?



3. What is the desire for schedule flexibility?





Explore our research

Future Forum conducts the Pulse survey quarterly and will release the results from the next survey in spring 2023. In the meantime, stay tuned for future research and explore past results at futureforum.com/research.

How to cite this report

Winter 2022/2023 Future Forum Pulse, futureforum.com/future-forum-pulsewinter-2022-2023-snapshot

Future Forum is a consortium of founding partners, including

slack MLT



MillerKnoll

BCG



Future Forum